#### The 14 Court of Appeals Districts Summary of Recommendations- House

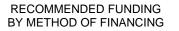
Page IV- 6

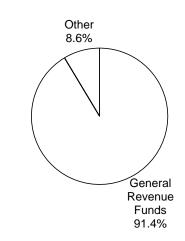
The Honorable Catherine Stone

Chair, Council of Chief Justices

	2012-13	2014-15	Biennial	%
Method of Financing	Base	Recommended	Change	Change
General Revenue Funds	\$60,987,578	\$60,987,578	\$0	0.0%
GR Dedicated Funds	\$0	\$0	\$0	0.0%
Total GR-Related Funds	\$60,987,578	\$60,987,578	\$0	0.0%
Federal Funds	\$0	\$0	\$0	0.0%
Other	\$5,817,251	\$5,745,478	(\$71,773)	(1.2%)
All Funds	\$66,804,829	\$66,733,056	(\$71,773)	(0.1%)
	FY 2013	FY 2015	Biennial	%
	Budgeted	Recommended	Change	Change

403.7





The bill patterns for these courts (2014-15 Recommended) represent an estimated percentage of the courts' estimated total available funds, detailed below:

FTEs

First Court of Appeals District, Houston	92.5%	Eighth Court of Appeals District, El Paso	93.9%
Second Court of Appeals District, Fort Worth	95.6%	Ninth Court of Appeals District, Beaumont	94.8%
Third Court of Appeals District, Austin	90.6%	Tenth Court of Appeals District, Waco	98.0%
Fourth Court of Appeals District, San Antonio	90.1%	Eleventh Court of Appeals District, Eastland	94.8%
Fifth Court of Appeals District, Dallas	94.3%	Twelfth Court of Appeals District, Tyler	93.6%
Sixth Court of Appeals District, Texarkana	93.0%	Thirteenth Court of Appeals District, Corpus Christi-Edinburg	98.7%
Seventh Court of Appeals District, Amarillo	93.7%	Fourteenth Court of Appeals District, Houston	90.7%

401.2

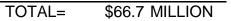
Mary Kay Spellman, LBB Analyst

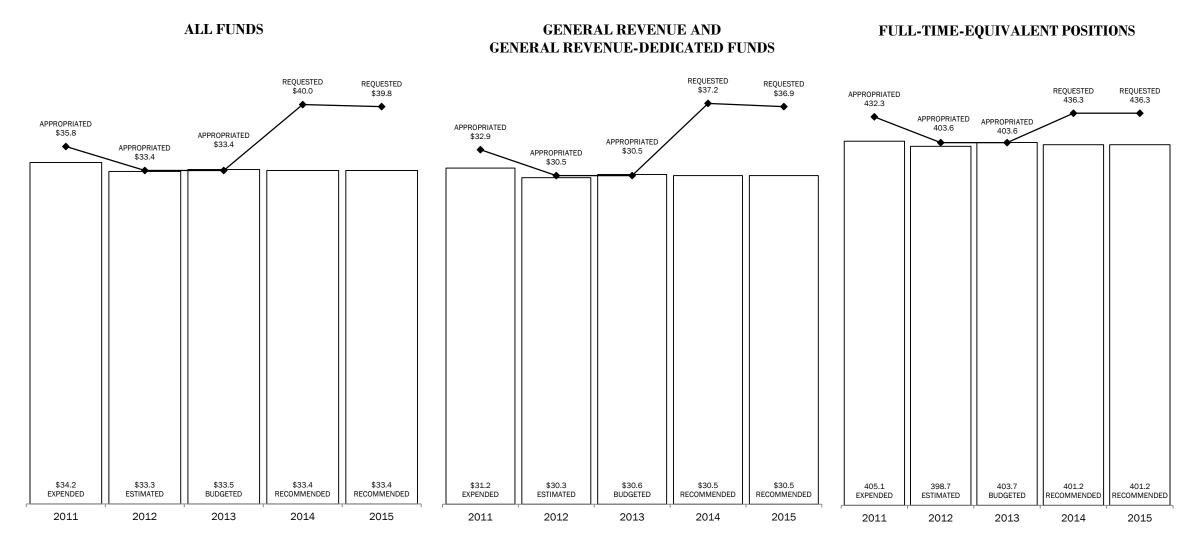
(2.5)

(0.6%)

## Section 1 The 14 Court of Appeals Districts

# 2014-2015 BIENNIUM





Note: Budgeted amounts exceed appropriated amounts in 2013 because of unexpended balance authority within the biennium.

#### The 14 Court of Appeals Districts Summary of Recommendations- House, By Method of Finance -- ALL FUNDS

Strategy/Goal	2012-13 Base	2014-15 Recommended	Biennial Change	% Change	Comments
Metropolitan Courts					
First Court of Appeals District, Houston					
APPELLATE COURT OPERATIONS A.1.1	\$7,498,991	\$7,475,959	(\$23,032)	(0.3%)	All Funds recommendations for the 14 Courts of Appeals are approximately 0.1%
Fifth Court of Appeals District, Dallas					below 2012-13 levels. The biennial difference in All Funds is primarily due to
APPELLATE COURT OPERATIONS A.1.1	\$10,221,777	\$10,221,777	\$0	0.0%	certain courts receiving additional Appropriated Receipts in 2012-13. General
Fourteenth Court of Appeals District, Houston					Revenue recommendations fund the courts at 100% of baseline General
APPELLATE COURT OPERATIONS A.1.1	\$7,530,247	\$7,510,202	(\$20,045)	(0.3%)	Revenue funding levels.
All Other Courts of Appeals					
Second Court of Appeals District, Fort Worth	•	•			
APPELLATE COURT OPERATIONS A.1.1	\$5,681,557	\$5,675,643	(\$5,914)	(0.1%)	
Third Court of Appeals District, Austin	¢ 4 005 070	# 4 005 0 <del>7</del> 0	<b>*</b> ~	0.00/	
APPELLATE COURT OPERATIONS A.1.1 Fourth Court of Appeals District, San Antonio	\$4,965,972	\$4,965,972	\$0	0.0%	
APPELLATE COURT OPERATIONS A.1.1	\$5,742,947	\$5,737,358	(\$5,589)	(0.1%)	
Sixth Court of Appeals District, Texarkana	ψ3,742,947	φ0,707,000	(40,009)	(0.178)	
APPELLATE COURT OPERATIONS A.1.1	\$2,694,115	\$2,688,915	(\$5,200)	(0.2%)	
Seventh Court of Appeals District, Amarillo	φ2,001,110	<i>\\</i> 2,000,010	(\$0,200)	(0.270)	
APPELLATE COURT OPERATIONS A.1.1	\$3,326,255	\$3,324,462	(\$1,793)	(0.1%)	
Eighth Court of Appeals District, El Paso	. , ,	. , ,		( ,	
APPELLATE COURT OPERATIONS A.1.1	\$2,753,126	\$2,747,926	(\$5,200)	(0.2%)	
Ninth Court of Appeals District, Beaumont					
APPELLATE COURT OPERATIONS A.1.1	\$3,318,055	\$3,315,055	(\$3,000)	(0.1%)	
Tenth Court of Appeals District, Waco					
APPELLATE COURT OPERATIONS A.1.1	\$2,663,958	\$2,661,958	(\$2,000)	(0.1%)	
Eleventh Court of Appeals District, Eastland	<b>*</b> ~ ~~~ ~	<b>*</b> • ••• • <b>-</b> -	<b>*</b> •		
APPELLATE COURT OPERATIONS A.1.1	\$2,688,857	\$2,688,857	\$0	0.0%	
Twelfth Court of Appeals District, Tyler	¢0,704,007	<b>@0.704.007</b>	ድጋ	0.00/	
APPELLATE COURT OPERATIONS A.1.1 Thirteenth Court of Appeals District, Corpus Christi-Edinburg	\$2,734,087	\$2,734,087	\$0	0.0%	
APPELLATE COURT OPERATIONS A.1.1	\$4,984,885	\$4,984,885	\$0	0.0%	
AFFELLATE COURT OF LIVETIONS A.T.T	ψ4,504,000	ψ+,50+,000	φΟ	0.070	
Total, LBB Recommendations	\$66,804,829	\$66,733,056	(\$71,773)	(0.1%)	

#### The Fourteen Court of Appeals Districts Selected Fiscal and Policy Issues

1. Similar Funding for Same-Sized Courts Block Grant. The 14 Court of Appeals have submitted a request for block grant funding historically called Similar Funding for Same-Sized Courts as an exceptional item. Previous block grants have been split amongst the courts to provide targeted pay increases for staff attorneys, law clerks, and non-legal staff, as well as the addition of new attorney and non-attorney staff. In the 2008-09 biennium, the courts requested \$4.7 million and were appropriated \$4.3 million. In 2010-11, the courts sought funding of \$8.7 million and were appropriated \$3.8 million. For the 2014-15 biennium, the 14 Court of Appeals have requested \$12.8 million in block grant funding for Similar Funding for Same-Sized Courts, an 18.6 percent increase above 2012-13 spending levels. Recommendations do not include additional funds for the 2014-15 biennium. (See Section 3b for information on block grant requests).

#### Similar Funding for Same-sized Courts Block Grants (in Millions)

	<u>2008-09</u>	<u>2010-11</u>	2012-13	2014-15
Funding Request	\$4.7	\$8.7	n/a	\$12.8
Appropriated amounts	\$4.3	\$3.8	n/a	

## Courts of Appeals Similar Funding for Same-Size Courts Allocation of Block Grant Funds to Categories Exceptional Item 1

Requested Funding for 2014-15

		Re	eclassify			N	on-Attorney	Attorney	Non-Attorney	on to	Other		Restored		
COA	Justices	La	w Clerks	Att	orney Staff		Staff	Salaries	Salaries	Оре	rating Costs	Total	FTEs	New FTEs	Total FTEs
1	9	\$	78,000	\$	180,000	\$	450,000	\$ 429,872	\$ 261,726	\$	80,881	\$ 1,480,479	5.0	1.0	6.0
2	7	\$	76,760	\$	177,200	\$	84,460	\$ 346,278	\$ 245,984	\$	337,874	\$ 1,268,556	2.0		2.0
3	6	\$	-	\$	177,200	\$	-	\$ 546,000	\$ 92,788	\$	43,162	\$ 859,150	1.0		1.0
4	7	\$	304,800	\$	-	\$	346,080	\$ 83,696	\$ 124,002	\$	326,264	\$ 1,184,842		4.0	4.0
5	13	\$	-	\$	445,000	\$	94,276	\$ 973,895	\$ 340,691	\$	172,860	\$ 2,026,722	5.1		5.1
6	3	\$	-	\$	-	\$	-	\$ 201,000	\$ 137,325	\$	150,000	\$ 488,325	-		-
7	4	\$	-	\$	195,000	\$	69,800	\$ 257,600	\$ 36,758	\$	77,540	\$ 636,698	1.0	1.0	2.0
8	3	\$	-	\$	160,000	\$	66,565	\$ 182,000	\$ 42,435	\$	36,314	\$ 487,314	1.0	1.0*	2.0
9	4	\$	-	\$	-	\$	80,000	\$ 322,600	\$ 124,824	\$	118,680	\$ 646,104	1.0		1.0
10	3	\$	-	\$	-	\$	60,000	\$ 30,000	\$ 30,000	\$	403,282	\$ 523,282		1.0	1.0
11	3	\$	-	\$	-	\$	50,000	\$ 150,000	\$ 160,000	\$	136,383	\$ 496,383		1.0	1.0
12	3	\$	-	\$	-	\$	170,980	\$ 160,700	\$ 49,042	\$	61,430	\$ 442,152	1.0	1.0	2.0
13	6	\$	-	\$	177,200	\$	168,920	\$ 392,532	\$ 61,594	\$	43,992	\$ 844,238	1.5	1.5	3.0
14	9	\$	226,600	\$	354,400	\$	66,607	\$ 278,508	\$ 125,799	\$	400,000	\$ 1,451,914	3.0	*	3.0
		\$	686,160	\$	1,866,000	\$	1,707,688	\$ 4,354,681	\$ 1,832,968	\$	2,388,662	\$ 12,836,159	21.6	10.5	33.1

\* FTE numbers have been updated from LAR submission

The Fourteen Court of Appeals Districts Performance Review and Policy Report Highlights

	Report	Savings/	Gain/	Fund	Included	
Reports & Recommendations	Page	(Cost)	(Loss)	Туре	in Introduced Bill	Action Required During Session

NO RELATED RECOMMENDATIONS

### The Fourteen Court of Appeals Districts Rider Highlights

Riders affecting appellate courts are included in Article IV, Special Provisions. Recommendations continue the following provisions.

- Sec. 4, Appellate court exemptions from Article IX limitations on FTEs, capital budgets, and performance rewards and penalties;
- Sec. 5, Unexpended balance authority within the Biennium;
- Sec. 8, Interagency contracts between appellate courts and Comptroller's Judiciary Section for visiting judges funded by judicial vacancies; and
- Sec. 9, Authorizes transfer of funds between the courts upon approval by the Legislative Budget Board and the Governor.

Courts Of Appeals

Section 6
-----------

## The 14 Court of Appeals Districts Items not Included in Recommendations- House

		2014-15 Bie	ennial Total		
		GR & GR-			
	L	Dedicated		All Funds	
In Agency Priority Order:					
Similar Funding for Same-Sized Courts (See Block Grant Funding Allocation, Section 3c)					
Metropolitan Courts					
First Court of Appeals District, Houston					
<ol> <li>Similar Funding Same-Sized Courts (includes 6.0 FTE)</li> </ol>	\$	1,480,479	\$	1,480,479	
Fifth Court of Appeals District, Dallas					
1. Similar Funding for Same-Sized Courts (includes 5.1 FTE)	\$	2,026,722	\$	2,026,722	
Fourteenth Court of Appeals District, Houston					
1. Similar Funding Same-Sized Courts (includes 3.0 FTE)	\$	1,451,914	\$	1,451,914	
All Other Courts of Appeals					
Second Court of Appeals District, Fort Worth					
1. Similar Funding for Same-Sized Courts (includes 2.0 FTE)	\$	1,268,556	\$	1,268,556	
2. Technology Request (technology upgrades, including telephone system, scanners)	\$	251,178	\$	251,178	
Third Court of Appeals District, Austin					
1. Similar Funding for Same-Sized Courts (includes 1.0 FTE)	\$	859,150	\$	859,150	
Fourth Court of Appeals District, San Antonio					
1. Similar Funding for Same-Sized Courts (includes 4.0 FTE)	\$	1,184,842	\$	1,184,842	
Sixth Court of Appeals District, Texarkana					
1. Similar Funding for Same-Sized Courts (includes 0 FTE)	\$	488,325	\$	488,32	

## The 14 Court of Appeals Districts Items not Included in Recommendations- House

	2014-15 Biennial Total			
	GR & GR- Dedicated		All Funds	
Seventh Court of Appeals District, Amarillo				
<ol> <li>Similar Funding for Same-Sized Courts (includes 2.0 FTE)</li> </ol>	\$ 636,698	\$	636,698	
Eighth Court of Appeals District, El Paso				
<ol> <li>Similiar Funding for Same-Sized Courts (includes 2.0 FTE)</li> </ol>	\$ 487,314	\$	487,314	
Ninth Court of Appeals District, Beaumont				
<ol> <li>Similar Funding for Same-Sized Courts (includes 1.0 FTE)</li> </ol>	\$ 646,104	\$	646,104	
Tenth Court of Appeals District, Waco				
<ol> <li>Similar Funding for Same-Sized Courts (includes 1.0 FTE and \$403,282 for building/court relocation)</li> </ol>	\$ 523,282	\$	523,282	
Eleventh Court of Appeals District, Eastland				
1. Similar Funding - Same-Sized Courts (includes 1.0 FTE)	\$ 496,383	\$	496,383	
Twelfth Court of Appeals District, Tyler				
1. Similar Funding for Same-Sized Courts (includes 2.0 FTE)	\$ 442,152	\$	442,152	
Thirteenth Court of Appeals District, Corpus Christi-Edinburg				
1. Similar Funding for Same-Sized Courts (includes 3.0 FTE)	\$ 844,238	\$	844,238	
Total, Items Not Included in the Recommendations	\$ 13,087,337	\$	13,087,337	

Note: (1)Total funding for the 14 Court of Appeals for exceptional item 1, Similar Funding for Same-Sized Courts is \$12,836,159.

(2) The Second Court of Appeals, Fort Worth, is requesting a second exceptional item (\$251,178) in the first year of the biennium for technology replacement and upgrades.